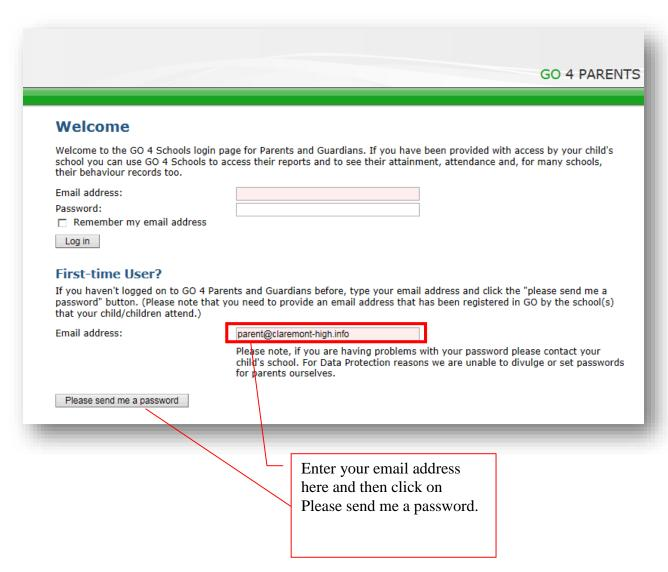
Guide on how to access your child's online information in Go4Schools

Accessing the system

1. Go to the school website: www.claremont-high.org.uk or use the web address www.go4schools.com



3. Type your email address into the 'first time user' box and a password will be automatically sent to you. Once in, you can change this password in 'my setting'.



What if your email is not recognized?

If your email is not recognized by Go4Schools, then this probably due to the fact that the email you have provided the school is different to the one you are using to log into Go4Schhols. To get this problem rectified please contact g4sparents@claremont-high.org.uk. Detailing your name, your child's name and form and the email address you are attempting to log in with.

What to Expect in an On-Line Report

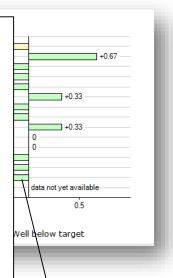
At a glance

At a glance – this is a quick overview of current progress against target grades. A zero indicates on target, a minus figure below target and a plus figure above target. Students are not expected to reach their target grade until the end of the year. The green indicator shows they are on track and within reach of their target.

Progress is measured in levels so a score of ± 0.33 means a pupil is $1/3^{rd}$ of a national curriculum level above their target e.g. a pupils target might be a 5b and they are currently on a 5a.

A score of +0.66 means a pupil is 2/3rds of a national curriculum level above their target.

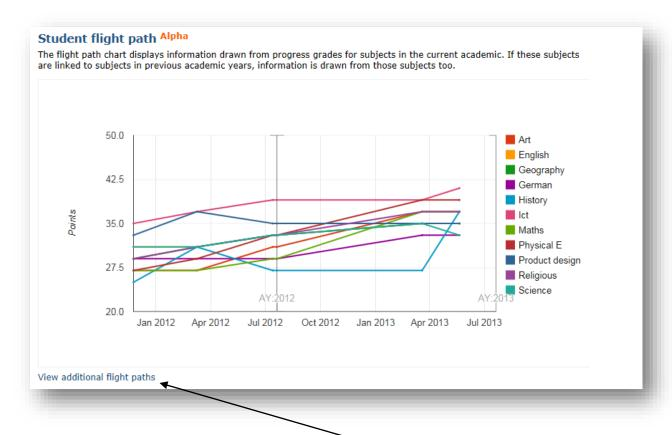
A score of +1 means a pupil is 1 whole level above their target.



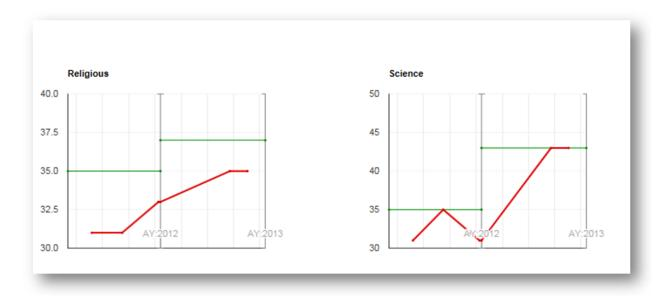
For example, this pupil is currently 2/3rds of level below their target grade in Science but on target in Music and PE.

Flight Paths

The flight path chart shows the progress your son/daughter is making over the time. It details the progress they are making towards their target grades in each subject. It gives this information over time, so you can look at the progress say from Y8 to Y9.



It is easier to view each subject individually by clicking here on 'view additional flight paths'.



The green line is the target grade and the red the progress over the year.

What do the points mean on the flight path?

The points are a way of measure the national curriculm levels. Points are used instead of levels as it will be easier to show the progress over time from Y8 to Y11 for example.

The points measure national curriculum levels;

4c	25
4b	27
4a	29
5c	31
5b	33
5a	35
6c	37
6b	39
6a	41
7c	43
7b	45
7a	47
8c	49
8b	51
8a	53

Detailed progress

Detailed progress

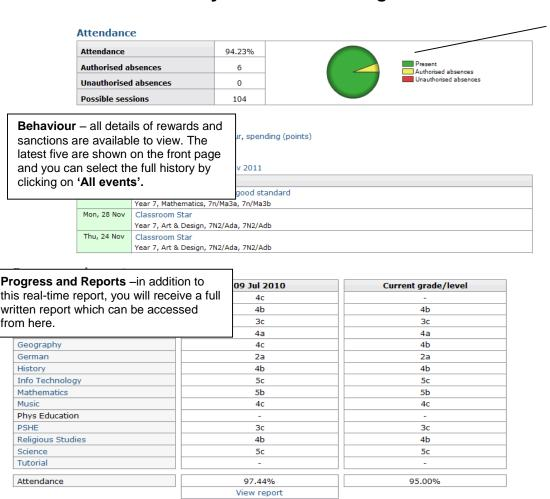


The detailed progress section has individual subject details on;

- Teacher targets
- Predicted grades/levels if applicable
- Current level (the grade pupils are on at this point in time)

TA levels (these are teacher assessments (TA1,TA2,TA3) taken once every term to indicate a teacher assessment of where pupils are at that point in time).

Other information you can access in go4Schools



Remember if you have any problems then please contact the school using this email address:

g4sparents@claremont-high.org.uk

Attendance Data - This is always

shown up to the previous day.